

High Speed Multi-Function Recorders Models DAS30 / DAS50 / DAS60



The DAS 30/50/60 high speed multi-function recorders feature versatile channel configurability, high speed sampling (I MSa/s), a wide input range (±5 mv to ±500 V), large internal solid state memory (up to 64 GB), and 9.5 hours of battery life. Combined with the CAT III isolation rating, these instruments are well suited for applications ranging from small sensor signal logging to electrical power analysis.

The best-in-class 2 μ s sampling interval in file mode lets you capture transient events with confidence. Additionally, the large built-in memory allows for data recording over longer periods of time.

Each channel can record a different signal such as voltage, temperature, current or frequency simultaneously, using a common time base. The next-generation touchscreen features unlimited data scrolling, zoom in/out function as well as drag and drop delta cursors for precision measurements.

Applications

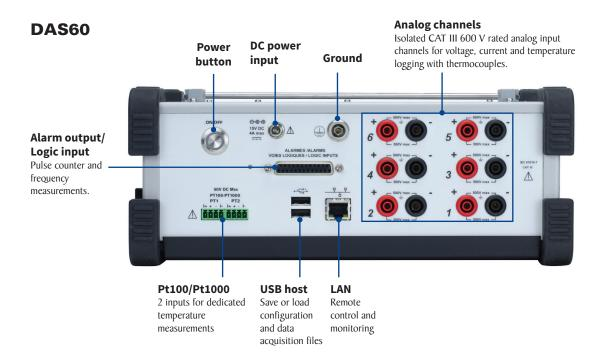
- Measure signals ranging from small sensors to large electrical systems
- Maintenance and failure analysis
- Power analysis of single and three phase systems

Features and benefits: Fast I MSa/s sample rate (m

- Fast I MSa/s sample rate (memory mode) and 100 kHz bandwidth for capturing intermittent events
- Accurately view and record signals from ±5 mV to ±500 VDC and 424 VRMS
- CAT III 600 V rated isolated channels
- Wide 10-inch touchscreen TFT display
- Capture mixed signals with one instrument, such as high voltage/current waveforms, temperature and logic data
- Battery life up to 9.5 hours
- 64 GB (DAS60) and 32 GB (DAS30/50) built-in solid state memory
- 2, 4, or 6 universal analog channels
- 14-bit resolution
- 16 logic input channels
- Temperature measurements supporting thermocouples and PtI00/PtI000 sensors
- Frequency counter
- WiFi monitoring and control (standard USB WiFi dongle required)
- 2 USB host ports and one LAN interface
- Free software for control and analysis
- Virtual Networking Computing (VNC)
- 110 mm integrated thermal printer (optional)

Feature	DAS30	DAS50	DAS60
Isolated Universal Channels	2	4	6
File Mode Sampling Interval	5 μs (200 kSa/s)		2 μs (500 kSa/s)
Memory	32 GB	32 GB	64 GB
IIO mm Thermal Printer	Factory option	Factory option	Factory option
2 PtI00/PtI000 Inputs	Factory option	Factory option	Included
Power Analysis	Single-Phase	Single-Phase & Delta (Aron)	Single-Phase, & Delta (Aron), Star
Power Analysis Frequency	50/60 Hz	50/60 Hz	50/60 and 400 Hz
PWM Analysis	-	-	Included
Alarms	2	2	4

Top panel




DAS50-T



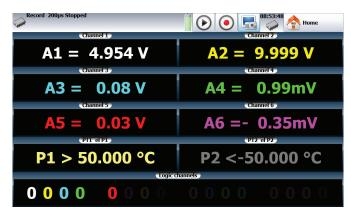
DAS30-T



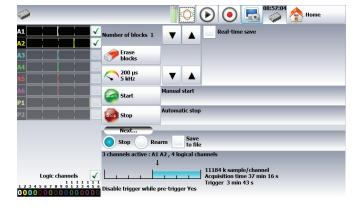
Operation highlights



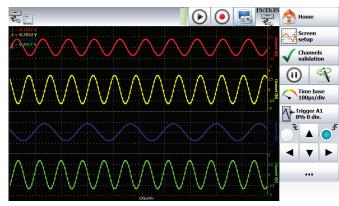
Channel setup displays all parameters on a single screen



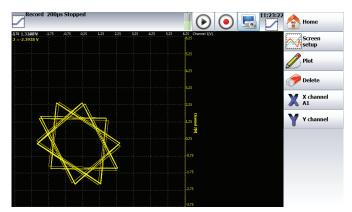
Numerical display of measured values



Comprehensive triggering capabilities: Configure triggers on analog and logic channels. Select from multiple combinations of thresholds, channels and conditions.



Oscilloscope like display mode with 100 kHz bandwidth

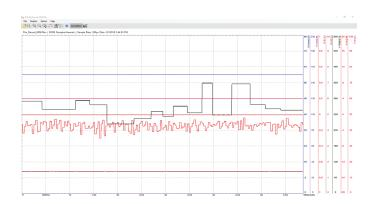


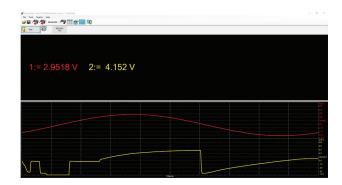
XY mode for plotting one varying signal versus another



Optional thermal printer enables hard copies of recorded data

The tools you need





Sefram Viewer and Sefram Pilot are license free software that can be downloaded from www.bkprecision.com. The software tools provide the following features:

Sefram Viewer

- Post acquisition analysis
- Display measurement results in graphical or numerical format
- 7 math functions such as y=ax+b, y=ln(x)+b, and y=exp(cx)+b

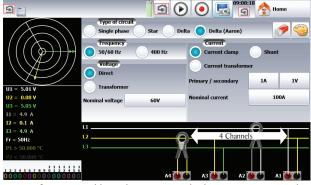
Sefram Pilot

- Remote control and setup
- Channel and trigger configuration
- Real time display

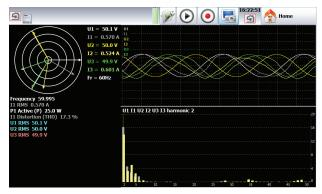
■ Start and stop recording

Export measurement data to a computer

Energy / Power Analysis

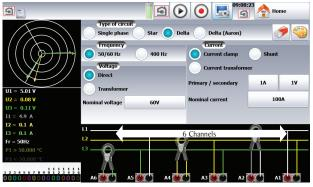


Aron configuration enables 3 phase current and voltage measurements with 4 channels

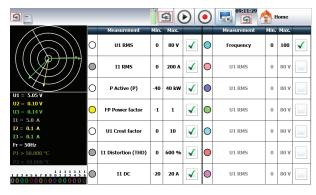


Real time display of Fresnel diagram, oscilloscope mode and harmonics (up to 50th)

Note: Current clamps not included, visit www.bkprecision.com to purchase.



Choose from three phase configurations Delta, Delta (Aron) or Star



Select which measurements are displayed on screen

The tools you need

Virtual Network Computing (VNC) capability

The recorder's built-in VNC provides a graphical desktop sharing system to remotely control the instrument from a computer with a full graphical interface that replicates the instrument's front panel using a mouse and keyboard.

Ordering information

Model	2 Pt100/Pt1000 Inputs Factory Installed	110mm Thermal Printer Factory Installed
DAS30	-	-
DAS30-P	-	√
DAS30-T	√	-
DAS30-PT	V	√
DAS50	-	-
DASSO-P	-	√
DAS50-T	√	-
DAS50-PT	V	√
DAS60	Standard	-
DAS60-P	Standard	√

Included accessories



Optional accessories



Rackmount kit

- 906001000 (DAS60)
- 903004000 (DAS30/50)



16 channel isolated logic adapter (984405500)

Note: Current clamps not included, visit www.bkprecision.com to purchase.

SpecificationsNote: All specifications apply to the unit after a temperature stabilization time of 30 minutes over an ambient temperature range of 23 $^{\circ}$ C \pm 5 $^{\circ}$ C.

	Univers	al Inputs	
	DAS30	2)
Number of Channels	DAS50	4	
	DAS60	(ò
Voltage			
Maximum Input Vol	tage	±500 VDC or 424 VRMS	
Maximum Offse	t	± 5 ranges (up to ± 500 V)	
Accuracy		0.1% of the full scale ±10 μV	
True RMS AC/DC R	anges	200 mV to 424 V	
Response Time	!	100 ms typical (40 ms to 50 Hz)	
Crest Factor		2.2 and 600 V Max	
Input Impedance (I	OC)	> 25 M Ω for upper ranges < 1 V, 1 M Ω for upper ranges, 150 pF typical	
Channel Isolatio	n	> 100 MΩ at 500 VDC	
Bandwidth and Filters			
	> I V	100	kHz
Bandwidth (-3 dB)	> 50 mV	50 1	кHz
	5 mV	20 kHz	
True RMS AC/DC Ban	dwidth	5 Hz to 500 Hz	
Internal Analog Fil	ters	10 kHz, I kHz, 100 Hz, 10 Hz	
Slope		20 dB/decade	
Programmable Digital	Filters	10 Hz, 1 Hz, 0.1 Hz, 0.01 Hz, 0.001 Hz	
Sensitivity		100 mV RMS min.	
Duty Cycle		10% min.	
Frequency Range	e	0.1 Hz to 100 kHz	
Basic Accuracy		0.02% of full scale	
Data Acquisition and Trig	ger	1	
Resolution		14	bit
		File mode	Memory mode
Fastest Sampling Interval	DAS30	5 μs (200 kSa/s)	I μs (I MSa/s)
(single channel)	DAS50	- ps (200 100 0)	
	DAS60	2 μs (500 kSa/s)	
Memory Length (memor	ry mode)	32 M word segmen	ts up to I28 blocks
Triggering		Positive edge, negative edge, on logic input, delay, go no go	
Pre-trigger		±IC	0%
Temperature with Thermo	ocouples	I	
	J	410 °F to 2192 °F (210 °C to 1200 °C)	
	K	482 °F to 2498 °F (250 °C to 1370 °C)	
	Т	392 °F to 752 °F (200 °C to 400 °C)	
Sensor Range by Type	S	122 °F to 3200 °F (50 °C to 1760 °C)	
(cold junction compensation: ±0.5 °C)	В	392 °F to 3308 °F (200 °C to 1820 °C)	
	E	482 °F to 1832 °F (250 °C to 1000 °C)	
	N	482 °F to 2372 °F (250 °C to I300 °C)	
	С	32 °F to 4208 °F (0 °C to 2320 °C)	
	L	392 °F to I652 °F (200 °C to 900 °C)	

Dansey Ana					
Power Ana	-				
Networks Display		Single phase, 3 phase			
Disp	пау	Fresnel diagram, oscilloscope, data			
Measurements		Mean value, RMS, peak, crest factor, THD and DF for voltage & current, active, reactive and apparent power, power factor (ø)			
Harmo	onics	Calculated up to rank 50, with display and record			
		Logic Input			
Chan	nels	16			
TTL Maximum Voltage		24 V			
Sampling Interval		I μs (I MSa/s) per channel			
Sensor :	Supply	9 to 15 VDC			
Alar	ms	A & B, 0 to 5 V output			
Pt	100/Pt10	000 (factory option for DAS30 & DAS50)			
Number of	Channels	2			
Curr	ent	I mA for PtI00, I00 μA for PtI000			
Resolu	ution	20 bits			
Temperatu	ire Range	-392 °F to I562 °F (-200 °C to +850 °C)			
Measure	ements	2, 3, 4 wires			
Accuracy	@ 20 °C	±0.2 °C			
	Print	ter (factory option for all models)			
Paper \	Width	IIO mm			
Paper S	Speed	I mm/min. to 25 mm/s			
Paper S	Speed	10 mm/s max. (memory mode)			
	Y axis	8 dots/mm			
Resolution	X axis	I6 dots/mm			
	XY mode	8 dots/mm (both axis)			
		General			
Internal		32 GB (DAS30, DAS50)			
State Memory (file mode)		64 GB (DAS60)			
Operating Temperature		0 °C to 40 °C, 80% RH (no condensation)			
Storage Temperature		-68 °F to I40 °F (-20 °C to 60 °C)			
Display		10" TFT touchscreen LCD, backlit, 1024 x 600 dots			
Power S	Supply	I5 V / 4 A max with main adapter (I00 / 240 VAC)			
Interfaces		2 x USB host, LAN (I0/I00 base-T with RJ45 socket)			
Batt	ery	Non removable, Lithium-ion			
Typical Battery Life		9.5 hours with standby mode,4 hours without standby mode			
Safety		IEC 61010 - CAT III 600 V			
Weight		5.5 lbs (2.5 kg)			
Dimensions (W x H x D)		8.25" x II.5" x 4.1" (210 x 295 x 105 mm)			
Warranty		Two Years			
Supplied Accessories		AC mains adapter 100 / 240 V, rugged carrying case, CAT III banana test leads ⁽²⁾ + alligator clips ⁽²⁾ , bare wire to banana adapters ⁽²⁾ , 25 pin male connector ⁽¹⁾ and backshell, soft wipe, stylus, screwdriver, roll of thermal printer paper (-P models), calibration certificate & test report			

⁽I) User configurable with solder cups.(2) One set per channel