#### **Data Sheet**

## **Bench LCR Meter**

#### Model 891



The 891 is a compact, precise, and versatile LCR meter capable of measuring inductors, capacitors, and resistors at DC or from 20 Hz to 300 kHz. The instrument's 2U half-rack form factor is suitable for the bench or rack mount installation. A large color display with all important parameters and measurements visible on one screen makes this meter easy to operate.

The instrument's convenient bin sorting function enables quick sorting of components in different bins defined by the user. A linear and logarithmic sweep function is also provided to characterize components over any range of frequencies from 20 Hz to 300 kHz.

Standard USB, GPIB, and LAN interfaces enhance your productivity by providing remote control capabilities to perform daily operations in production, quality control, and laboratory environments.

Model	891
Best accuracy	0.05%
Test frequency	20 Hz - 300 kHz
Test levels	0.5 Vrms and 1 Vrms selectable
Measurement parameters	C/L/R/G/B/Y/D/Q/\theta/DCR

#### **Features & Benefits**


- Compact 2U half-rack form factor with 4.3" color display
- 0.05% best impedance accuracy
- Measurement parameters include: C/L/R/G/B/Y/D/Q/θ/DCR
- Fully adjustable test frequency from 20 Hz to 300 kHz with 4-digit resolution
- 0.5 Vrms and 1 Vrms selectable test levels
- 300-point frequency sweep function
- Bin sorting function 9 primary bins with a secondary and out-of-spec bin
- Adjustable measurement speed for fast readout or better accuracy
- Standard USB, GPIB, and LAN interface for remote control
- Save/recall up to 100 setups including 1000 measurements and screenshots



#### **Front panel**



Connect your USB flash drive to conveniently store and recall configurations, measurements, and sweep test results.



#### Intuitive user interface

Easily change test parameters using the menu-driven front panel keypad and easy-to-read color LCD. Convenient function keys let users quickly save/recall up to 100 measurement setups.


# Los Los Her Hou Discharge capación before measurement BK PRECISION TL89F1 Test Fixture

Included Kelvin clips (TL89K1) Optional Test Fixture (TL89F1)

#### **Rear panel**

# SCPI-compliant programming

The LCR meter can be programmed remotely via the USB (virtual COM), GPIB, and LAN interface using SCPI commands.

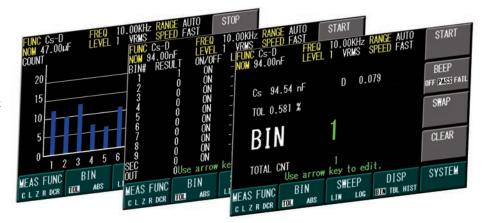


2 www.bkprecision.com

#### Flexible operation

#### Bin comparator sorting function

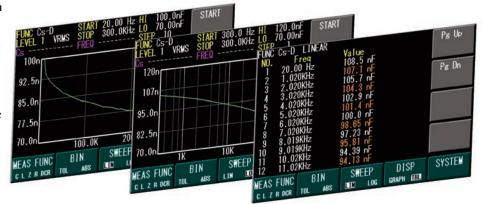
Quickly sort components with the instrument's 9 primary BINs, 1 secondary BIN, and 1 out-of-spec BIN. The results can be displayed on a table or histogram and saved to a USB flash drive. High and low limits for each bin can be set up in absolute or tolerance mode with Pass/Fail beep.



Histogram display, Table display, and Bin display

#### Linear and logarithmic sweep function

Characterize components up to 300 kHz using a 300-point linear or logarithmic sweep. Measured values for each frequency point can be read directly on the display. Sweep results can be displayed on a graph or table and then saved to a USB flash drive or read out through the remote interface.



Linear sweep function, Logarithmic sweep function, and Linear & Logarithmic sweep function table

#### **Built-in web server and LAN interface**

Configure and control basic instrument settings and take measurements from a remote computer using a web browser. The 891 can also be controlled with SCPI commands using a socket or Telnet connection via the LAN interface.



Built-in web server interface

#### **Display options**

Users have the option to display up to 4 digits resolution on primary and secondary measurements in decimal or scientific notation. Large display mode is also available for easy viewing from a distance.



Large display mode

#### Remote PC control

Integrate your LCR meter into an automated test system and control it from a PC using SCPI commands via the standard USB, GPIB, or LAN interface.



Communication setup

# **Specifications**

Measurements	Serie	s mode	Parallel mode	
	Primary	Secondary	Primary	Secondary
Capacitance	Cs	Q, D, Rs	Ср	Q, D, Rp, G
Inductance	Ls	Q, D, Rs	Lp	Q, D, Rp, G
Resistance	R	X	-	-
Conductance	-	-	G	В
Impedance	Z	θ	-	-
Admittance	-	-	Y	θ
DC Resistance	DCR	-	-	-

Enhanced Measurement Functions			
Bin Sorting Comparator			
Limit Setting Mode	Tolerance (TOL) value or absolute (ABS) value		
Number of Bins	9 primary bins, 1 secondary bin, and 1 out-of-spec bin		
Bin Counts	0 to 60000		
Beep Warning	Off, pass with smart tone and fail		
Measurement Trigger	Manual trigger		
Display Format	Measurement, table, and histogram		
Sweep			
Frequency Range	20 Hz to 300 kHz		
Sweep Modes	Linear and logarithmic		
Sweep Points	Up to 300 points		
Sweep Step	1, 2, 5, and 10 points/step		
Parameters	Primary and secondary		
Display Format	Graph and table		

	Measurement Parameters	
Measurement Speed		
Slow	800 ms/measurement	
Fast	200 ms/measurement	
Measurement Range		
Range	Auto or Hold range	

www.bkprecision.com

# **Specifications (cont.)**

Test Signal		
AC		
Levels	0.5 Vrms and 1 Vrms selectable	
Level Accuracy	5%	
Output Impedance	100 $\Omega$ (nominal)	
Frequency	20 Hz to 300 kHz	
Resolution	0.01 Hz (20.00 Hz to 99.99 Hz) 0.1 Hz (100.0 Hz to 999.9 Hz) 1 Hz (1.000 kHz to 9.999 kHz) 100 Hz (100.0 kHz to 300.0 kHz)	
Frequency Accuracy	± 0.1%	
DC		
Level Range	1 VDC	
Level Accuracy	5%	
Output Impedance	100 $\Omega$ (nominal)	

Impedance Measurement (Z) Accuracy (1)					
Impedance	Frequency				
impedance	DC, 20 Hz – 1 kHz	1 kHz – 10 kHz	10 kHz- 100 kHz	100 kHz – 200 kHz	200 kHz – 300 kHz
0.1 Ω – 1 Ω	1% ± 1	1% ± 1	2% ± I	5% ± 1	10% ±1
Ι Ω – 100 Ω	0.5% ± 1	0.5% ± 1	1% ± 1	2% ± I	4% ± I
100 Ω – 1 kΩ	0.2% ± 1	0.2% ± 1	0.5% ± 1	0.5% ± 1	1% ± 1
1 kΩ – 10 kΩ	0.05% ± 1	0.2% ± 1	0.5% ± 1	1% ± 1	2% ± 1
10 kΩ – 100 kΩ	0.2% ± 1	0.2% ± 1	1% ± 1	1% ± 1	2% ± I
100 kΩ – 1 ΜΩ	0.5% ± 1	0.5% ± 1	2% ± 1	3% ± I	4% ± I
$1~\text{M}\Omega-10~\text{M}\Omega$	2% ± I	2% ± 1	5% ± 1	5% ± 1	10% ± 1
$10~\text{M}\Omega-20~\text{M}\Omega$	4% ± I	5% ± 1	NA	NA	NA

Save/Recall		
Instrument Settings		
Internal	10 locations	
External	90 locations	
Measurement Results and Screenshots		
External	1000 locations	

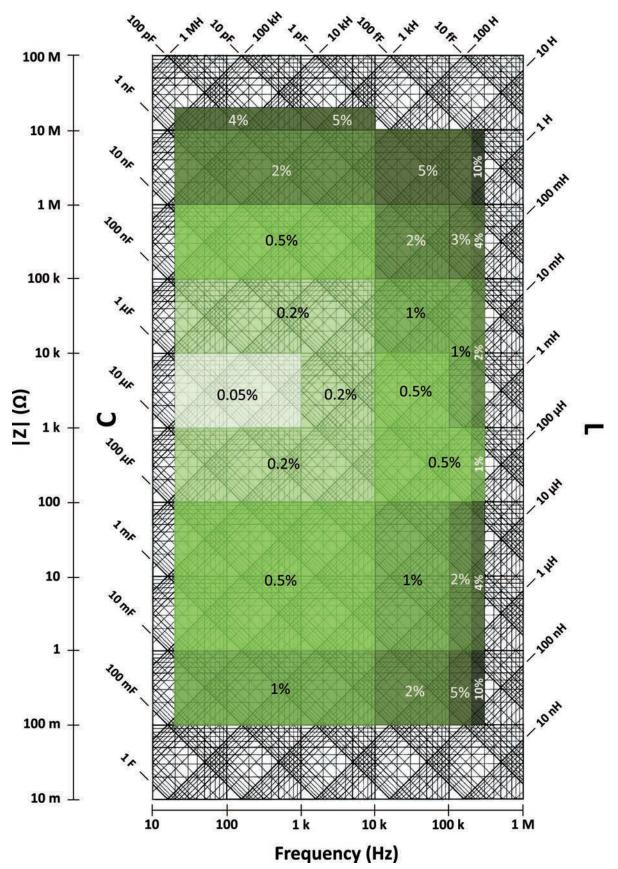
General			
Remote Interface	USB (Virtual COM), GPIB, LAN		
Display	4.3" 480 × 272 color LCD display		
AC Input	104 V - 126 V, 50/60 Hz 207 V - 253 V, 50/60 Hz		
Power Consumption	20 VA max.		
Operating Temperature	32 °F to 104 °F (0 °C to 40 °C)		
Storage Temperature	14 °F to 158 °F (-10 °C to 70 °C)		
Relative Humidity	up to 80%		
Dimension (L $\times$ W $\times$ H)	10.1" x 4.4" x 15" (258 × 113 × 381 mm)		
Weight	7.5 lbs (3.4 kg)		
	Three-Year Warranty		
Standard Accessories	Power cord, Kelvin clips leads, certificate of calibration & test report		
Optional Accessories	TL89F1 test fixture (axial and radial)		

 $<sup>^{\</sup>rm (1)}$  Accuracy is based on test signal level at 1 Vrms with slow measurement speed. At 0.5 Vrms test signal level, multiply Ae by 1.1.

5 www.bkprecision.com

6

## **Measurement Accuracy Chart**



v052721 www.bkprecision.com